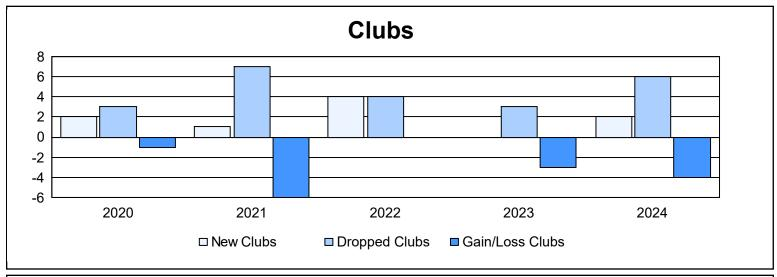
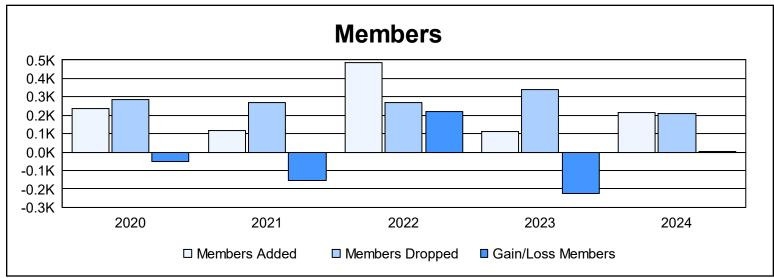
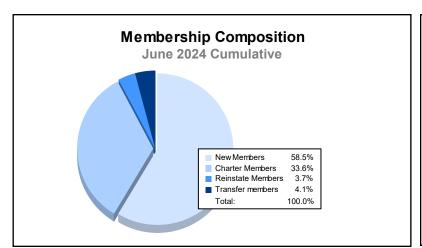
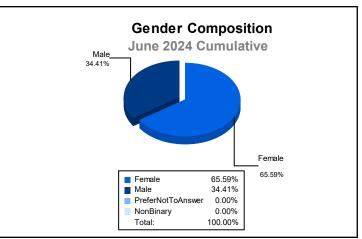
District 118 U As of June 2024 Cumulative

Year	New Clubs	Dropped Clubs	Gain/ Loss Clubs	New Members	Charter Members	Reinstate Members	Transfer Members	Total Member Added	Total Members Dropped	Gain/ Loss Members
2019-2020	2	3	-1	157	61	12	5	235	287	-52
2020-2021	1	7	-6	67	37	6	6	116	268	-152
2021-2022	4	4	0	329	106	5	46	486	268	218
2022-2023	0	3	-3	65	26	16	6	113	339	-226
2023-2024	2	6	-4	127	73	8	9	217	212	5
Average	2	5	-3	149	61	9	14	233	275	-41









MBR0065 Page 2 of 2 9/11/2024 1:36:30PM